
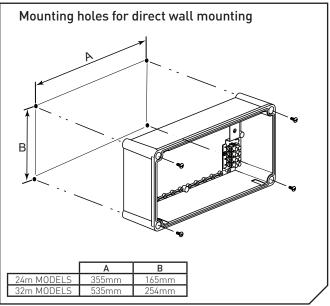
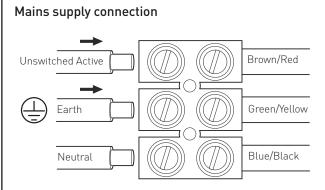
## Weatherproof LED Exit Sign

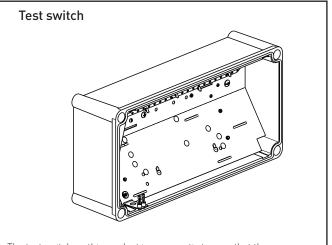








- **Note:** 1. This sign is configured for maintained operation only.
  - 2. For DALI models, connect the two DALI wires to the DALI terminals.
  - 3. To maintain the IP rating of the product, the supplied cable gland must be used. Drill a 20 mm hole in the desired location on the body, and use 10 mm (3-core) circular cable.



The test switch on this product is a magnetic type so that the weatherproof seal does not have to be opened. To perform a manual test, hold a magnet against the product surface near the "Magnetic Test Switch" label.

